

USPSA Match Book

January 24, 2016 9:00 AM - Registration Start 10:00 AM - Match Start \$25 Match Fee

Stage Breakdown

Stage	Bay	Name	Round Count	Points	Steel	Targets	Scoring	Strings
1	1	Run Fast, Shoot Slow	31	155	7	12	Comstock	1
2	2	Peek a Who	18	90	0	9	Comstock	1
3	3	Who's a Hoser?	30	150	4	13	Comstock	1
4	4	¿Por Que?	24	120	0	12	Comstock	1
5	5	CM 08-03 Six	6	30	2	2	Comstock	1
6	6	Moonshine Bandits	24	120	4	10	Comstock	1
		Match Total	133	665	17	58		

Blackhawk Shooting Range 12135 Jarrett Road Atascosa, Texas 78002 (210) 622-9620



29°17'48.3"N, 98°44'24.8"W

Stage 0 Bay 0

Stage 1 Bay 1

Run Fast, Shoot Slow

RULES: Practical Shooting Handbook, Latest Edition COURSE DESIGNER: Michael Kocsis

START POSITION: Toe's touching X's, hands clasped behind back. Gun loaded and holstered..

STAGE PROCEDURE

Upon start signal, engage targets as visible.

DT is disappearing target.

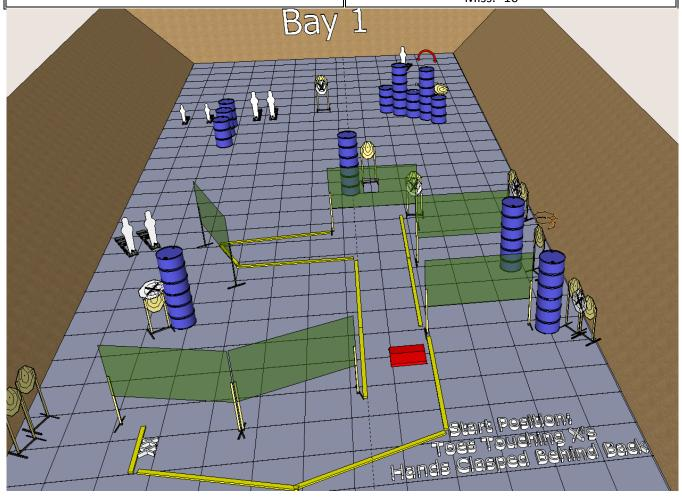
SCORING

SCORING: Comstock, 31 rounds, 155 points

TARGETS: 12 Classic, 5 PP, 2 USP **SCORED HITS:** Best 2 per Paper, Steel = 1A

START-STOP: Audible - Last shot PENALTIES: Procedural. -10
No-shoot hit. -10

Miss. -10

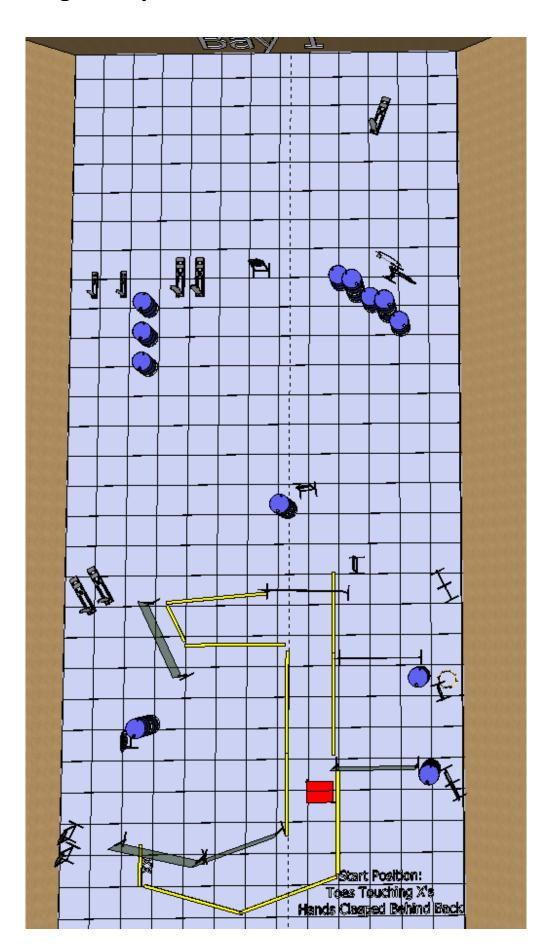


SETUP NOTES:

RO NOTES:

Stomp box activates DT, Stand alone PP activates swinger

Stage 1 Bay 1



Peek a Who

RULES: Practical Shooting Handbook, Latest EditionCOURSE DESIGNER: Michael Kocsis TY73540

START POSITION: Standing facing downrange, with arms folded across chest. Gun lying flat on table unloaded. One magazine/speedloader may be placed on table.

STAGE PROCEDURE

Upon start signal, load and engage targets from within shooting area.

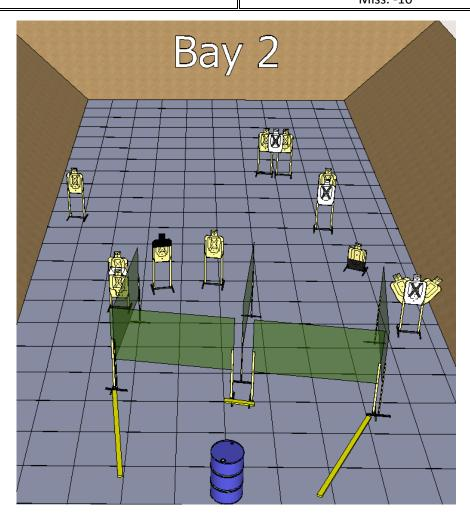
SCORING

SCORING: Comstock, 18 rounds, 90 points

TARGETS: 9 Metric

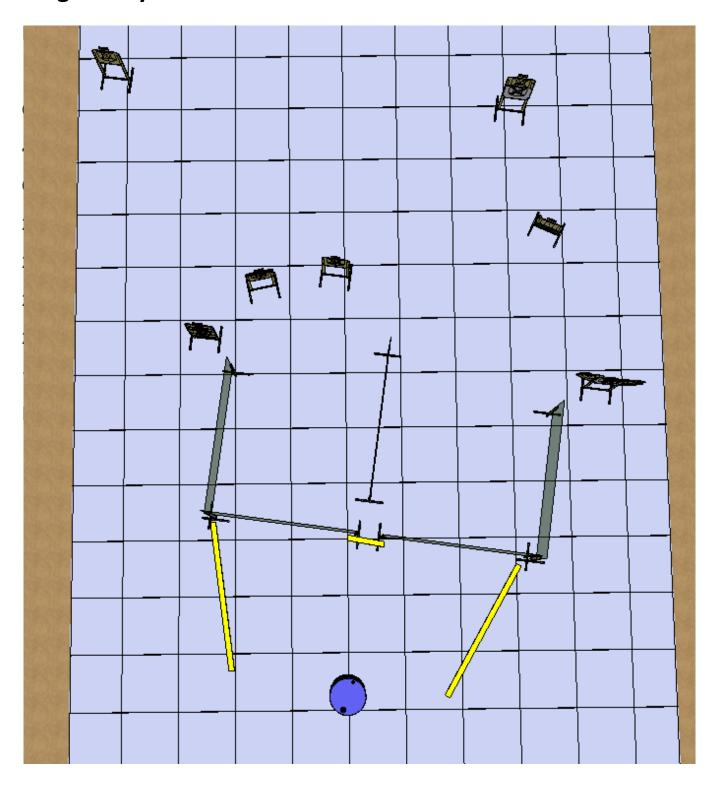
SCORED HITS: Best 2 per paper
START-STOP: Audible - Last shot
PENALTIES: Procedural. -10

No-shoot hit. -10 Miss. -10



SETUP NOTES: Small gaps in center RO NOTES:

Stage 2 Bay 2



Grids are 3' X 3'

Who's a Hoser?

RULES: Practical Shooting Handbook, Latest Edition

COURSE DESIGNER: Michael Kocsis

START POSITION: Standing behind designated fault line, wrists above shoulders. Gun loaded and holstered per 8.1.1 and 8.1.2.

STAGE PROCEDURE

SCORING

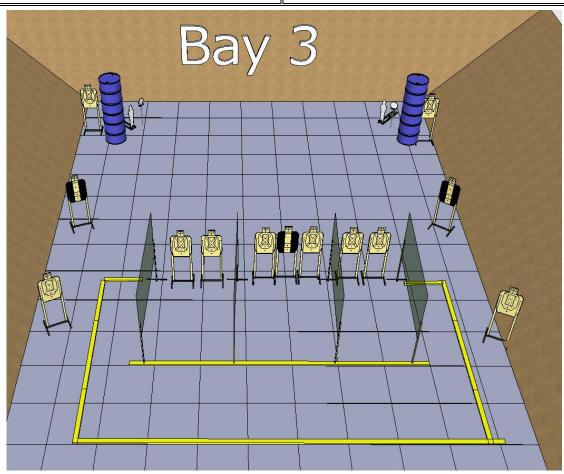
Upon Start signal, engage targets

SCORING: Comstock, 30 rounds, 150 points

TARGETS: 13 Metric, 2 USP, 2 Plates

SCORED HITS: Best 6 per paper
START-STOP: Audible - Last shot
PENALTIES: Procedural. -10

Miss. -10

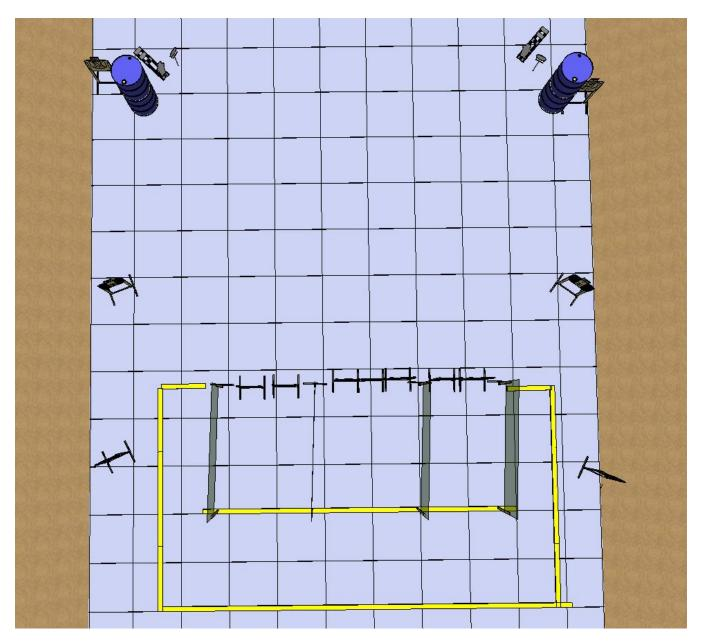


SETUP NOTES:

RO NOTES:

Keep plates visible only from opposing corners

Stage 3 Bay 3



3 ft X 3 ft grids

Stage 4 Bay 4

¿Por Que?

RULES: Practical Shooting Handbook, Latest Edition COURSE DESIGNER: Michael Kocsis

START POSITION: Standing in shooting area, Hands relaxed at sides. Gun loaded an holstered per 8.1.1 and 8.1.2

STAGE PROCEDURE

Upon start signal, engage targets

SCORING

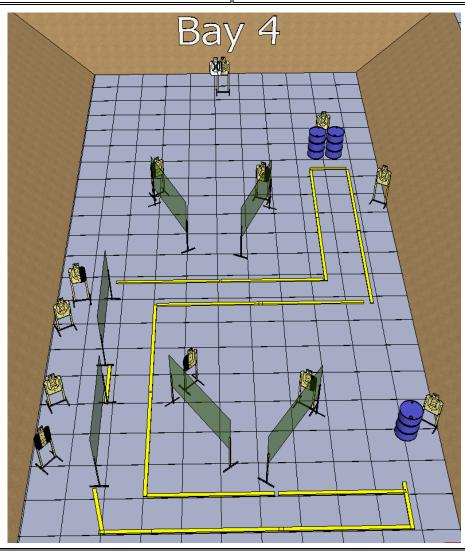
SCORING: Comstock, 24 rounds, 120 points

TARGETS: 12 Metric

SCORED HITS: Best 2 per paper
START-STOP: Audible - Last shot
PENALTIES: Procedural. -10

No-shoot hit. -10

Miss. -10

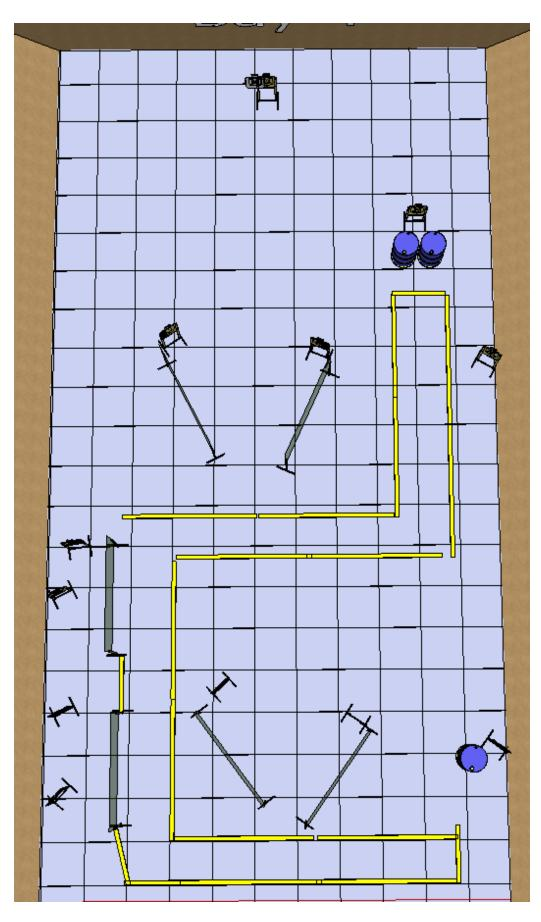


SETUP NOTES:

Choice of classic or metric targets

RO NOTES:

Stage 4 Bay 4





CM 08-03

Six

RULES: USPSA Rule Book, Current Edition

COURSE DESIGNER: 2007 1911 Design Team

START POSITION: Standing facing uprange, shoulders square to back of box, toes against back of shooting box. Wrists above respective shoulders. Handgun is loaded and holstered as per ready condition in rule 8.1.1 and 8.1.2.

STAGE PROCEDURE

On signal, turn then draw and engage T1-T2 and PP1-USP1 from within the fault lines.

SCORING

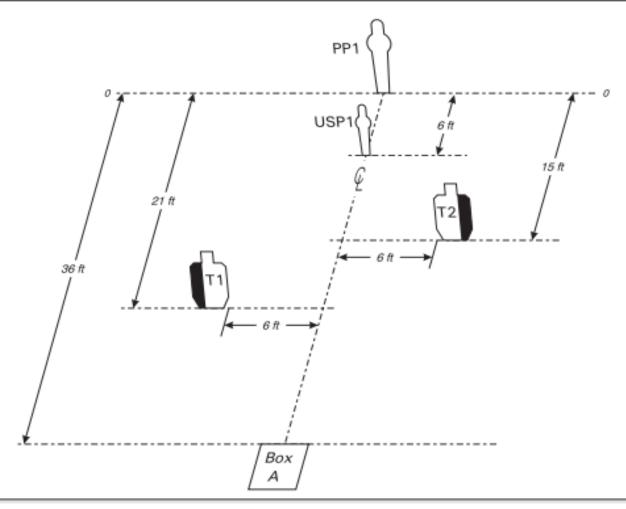
SCORING: Comstock, 6 rounds, 30 points

TARGETS: 2 IPSC, 1 Pepper popper, 1 US Popper

SCORED HITS: Best 2/paper, KD = 1A START - STOP: Audible - Last shot

PENALTIES: Per current edition of USPSA Rule

Book.



SETUP NOTES: Set targets T1 and T2 to 5 feet high at shoulders. Box A is 3 feet by 3 feet.



Moonshine Bandits

RULES: Practical Shooting Handbook, Latest Edition COURSE DESIGNER: Michael Kocsis

START POSITION: Standing outside shooting area, toes on X's, hands relaxed at sides. Gun loaded and holstered per 8.1.1 and 8.1.2.

STAGE PROCEDURE

Upon start signal, engage targets as they become available.

SCORING

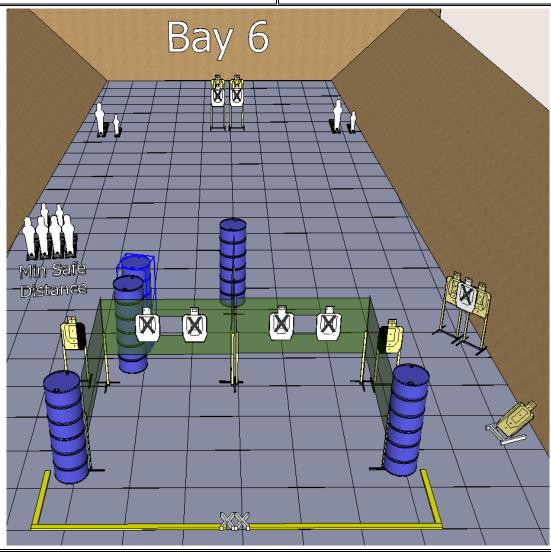
SCORING: Comstock, 24 rounds, 120 points

TARGETS: 7 Metric, 6 PP, 4 USP

SCORED HITS: Best 2 per paper, steel down = 1A

START-STOP: Audible - Last shot
PENALTIES: Procedural. -10
No-shoot hit. -10

Miss. -10



SETUP NOTES:

RO NOTES:

Keep near front of bay where widest

Stage 6 Bay 6

